

## Effective Advocacy

- Thank You
- One Topic
- •3 or 5 persuasion points
- Make a request for action
- Thank You
- •Follow-Up



Have a 30-second elevator speech in your back pocket.



## Common Mistakes

- Not prepared
- Too many topics
- Don't read their body language correctly
- Ramble



## Things to Keep in Mind

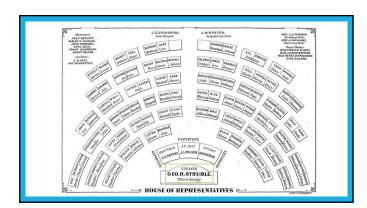
- •Don't Demand
- Don't Threaten
- Be Prepared for the Unexpected
- <u>Always</u> Say Thank You




## How the Process Works at the Iowa Capitol

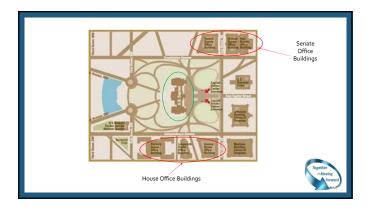












How the Process Works at Home	
Provide a Story	
Role Play	

Internal Advocacy	
<ul><li>Keep Others Informed</li><li>Good News</li><li>Bad News</li></ul>	
• Always make it about the students being served	
	TogetherMoving

Advocacy is about giving a voice to those who have none.



Questions



Dr. Laurie Wolf
Iowa Association of Community Colleges
855 East Court Avenue
Des Moines, IA 50309
Lawolf@iacct.com
515.988.8782

